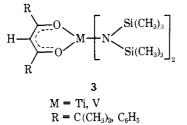
Bradley and co-workers<sup>4</sup> have studied the reactions of  $LiN[Si(CH_3)_3]_2$  with a variety of transition metals and have prepared some interesting three-coordinate complexes. We have isolated novel four-coordinate derivatives of titanium and vanadium 3 from the reaction of 2 equiv of  $LiN[Si(CH_3)_3]_2$ 



with the appropriate diketonate complex. They are air-sensitive, highly colored crystalline solids. The mass spectra of the dipivalolylmethanato derivatives exhibit parent ion peaks. The magnetic and spectral data are consistent with the proposed structure. Several reactions of  $LiN[Si(CH_3)_3]_2$  with (diket)- $CrCl_2(THF)_2$  gave brown to orange-red solutions but no products could be isolated in pure form.

We are currently examining further reactions and the chemistry of these novel diketonate stabilized organometallic and dialkylamide complexes.

#### **References and Notes**

- (1) R. R. Schrock and G. W. Parshall, Chem. Rev., 1, 243 (1976); P. J. Davidson, M. F. Lappert, and R. Pierce, ibid., 1, 219 (1976).
- L. E. Manzer, Inorg. Chem., 15, 2567 (1976).
- L. E. Manzer, *Inorg. Chem.*, submitted for publication. E. C. Alyea, D. C. Bradley, and R. G. Copperthwaite, *J. Chem. Soc.*, *Dalton*
- (4)Trans., 1580 (1972).
- (5) D. F. Evans, J. Chem. Soc., 2003 (1959).
- B. N. Figgls and J. Lewis, *Prog. Inorg. Chem.*, 6, 37 (1967). A. B. P Lever, "Inorganic Electronic Spectroscopy", Elsevier, New York, (7)
- N.Y., 1968.

Leo E. Manzer

Contribution No. 2431, Central Research and Development Department, Experimental Station E. I. du Pont de Nemours and Company Wilmington, Delaware 19898 Received September 17, 1976

## **Exciplex Quenching. A Frontier Molecular Orbital** Rationale

## Sir:

The quenching of singlet exciplexes by electron donors or acceptors<sup>1</sup> has been highly useful in mechanistic dissection of photocycloadditions reactions.<sup>2</sup> We now report a simple frontier molecular orbital (FMO) analysis of data for quenching of a large number of exciplexes by electron donors from which order of magnitude predictions of quenching rates  $(k_{\rm O})$  can be made for any singlet exciplex.

Four new exciplex orbitals  $\chi_1$ ,  $\chi_2$ ,  $\chi_3$ , and  $\chi_4$  are derived from the HOMO<sub>D</sub>-HOMO<sub>A</sub> and LUMO<sub>D</sub>-LUMO<sub>A</sub> interactions<sup>3</sup> when an excited donor, D\*, forms an exciplex with a ground-state acceptor, A (Figure 1). We suggest that perturbation of  $\chi_2$  by the HOMO of the quenching donor,  $D_Q$ , adequately describes the quenching. Such perturbations will be maximal when HOMO<sub>Do</sub> lies close to  $\chi_2$  in energy and should result in actual electron transfer when it is exothermic. Donor quenching efficiencies for any exciplex can, in principle, be estimated from the HOMO<sub>DQ</sub>- $\chi_2$  energy gap,  $\Delta E_Q'$ . Since the energy of  $\chi_2$  is presently unobtainable, we assume that the energy of HOMO<sub>D</sub> approximates to that of  $\chi_2$  and calculate an alternative parameter  $\Delta E_{\rm O}[Ip(D) - Ip(D_{\rm O})]^4$ . A plot of

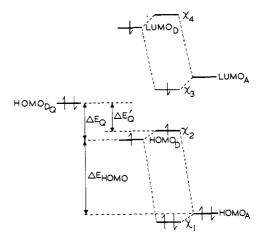


Figure 1. FMO picture of exciplex formation and quenching by an electron donor.

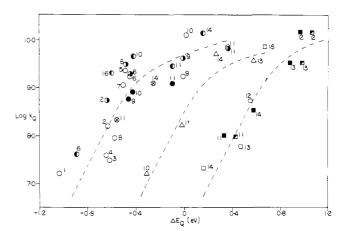


Figure 2. Log  $k_{\rm Q}$  vs.  $\Delta E_{\rm Q}$  for quenching of exciplexes by electron donors. Exciplexes are: anthracene-FN ( $\bullet$ ), pyrene-FN ( $\bullet$ ), P-F ( $\bullet$ ), P-FN ( $\bullet$ ), 9CNP-PhNEt<sub>2</sub> ( $\otimes$ ), 3,6MeO<sub>2</sub>P-9CNP ( $\Delta$ ), 9CNP-t-An ( $\blacksquare$ ), 9CNP-p-BA ( $\square$ ), and the pyrene excimer ( $\square$ ). Quenchers are: (1) 2methyl-but-2-ene, (2) ethyl vinyl ether, (3) styrene, (4)  $\alpha$ -methylstyrene, (5) dihydropyran, (6) 2,3-dimethyl-but-2-ene, (7)  $\beta$ -methylstyrene, (8) anisole, (9) phenanthrene, (10) p-methoxy- $\beta$ -methylstyrene (t-An), (11) triethylamine, (12) triphenylamine, (13) diethylaniline, (14) diphenylamine, (15) N, N'-tetramethyl-p-phenylenediamine, (16) diethylamine.

#### Table I

Exciplex	$\lambda_{max}^{c}$ (nm)	$ au^{e}$ (ns)	$\Delta E_{\rm HOMO}^{f}(\rm eV)$
Anthracene-FN	570 <sup>d</sup>	7.5	3.74
Pyrene-FN	515	9.6	3.74
P-F <sup>a</sup>	480	1.4	3.37
P-FN	460	12.5	3.27
9CNP-PhNEt <sub>2</sub>	489	16.8	1.46
$3,6MeO_2P-9CNP$	444	8.0	1.04
9CNP-tAn	430	7.9	0.73
9CNP-pBA <sup>b</sup>	438	15.8	0.63
Pyrene excimer	478	16.4 <i><sup>g</sup></i>	0.00

<sup>a</sup> Dimethylfumarate. <sup>b</sup> p-Butenylanisole. <sup>c</sup> In benzene. Corrected,  $\pm 3$  nm. <sup>d</sup>  $\pm 10$  nm. Very weak emission. <sup>e</sup> Air-saturated benzene. Determined either by nanosecond flash spectroscopy or from the effect of air saturation on the exciplex fluorescence intensity.  $f \Delta E_{HOMO}$ = Ip(A) - Ip(D). <sup>g</sup> At [pyrene] =  $5.2 \times 10^{-2}$  M.

log  $k_{\rm O}$  vs.  $\Delta E_{\rm O}$  for eight exciplexes (Table I), the pyrene excimer, and 16 different quenchers is given in Figure 2. Although the data points show considerable scatter, not surprising considering the wide structural variation in donors and exciplexes, several trends are apparent: (1) Three lines adequately encompass all the data. (2) Each line shows the pronounced

positive slope ( $\approx 4.0 \text{ eV}^{-1}$ ) expected from a model in which the quencher acts as an electron donor.<sup>7</sup> Curvature seems to occur, again as expected, when  $k_0$  approaches the diffusion limit. (3) Data points for arene-fumaronitrile (FN), phenanthrene(P)-dimethyl fumarate (F), and 9-cyanophenanthrene (9CNP)-diethylaniline (PhNEt<sub>2</sub>) exciplexes cluster together and are well represented by the leftmost line. These exciplexes are quenched ( $k_Q \approx 10^8 \text{ M}^{-1} \text{ s}^{-1}$ ) even when  $\Delta E_Q$  is negative  $(\approx -0.6 \text{ eV})$ . (4) The pyrene excimer and the 9CNP-transanethole (t-An) and 9CNP-p-butenylanisole (p-BA) exciplexes are far less quenchable. The single line which correlates data for these quite different complexes is shifted by about +1.0 eV from the leftmost line. These cases require positive  $\Delta E_{\rm O}$  (+0.4 eV) for modest quenching rates ( $k_{\rm O} \approx 10^8 \, {\rm M}^{-1}$  $s^{-1}$ ). (5) The "heteroexcimer" 9CNP-3,6-dimethoxyphenanthrene  $(3,6MeO_2P)$  fits an intermediate line.

The common slope for all data points suggests a common charge-transfer mechanism for both exciplex and excimer quenching.

$$D_{Q} + (D^{\delta^{+}} \cdots A^{\delta^{-}})^{*} \rightarrow (D_{Q}^{\delta^{+}} \cdots D \cdots A^{\delta^{-}})$$
$$\rightarrow D_{Q} \cdot^{+} + D + A \cdot^{-}$$

Termolecular photochemistry may be expected to result from the radical ions  $D_Q$ .<sup>+</sup> and A.<sup>-</sup>. The unsymmetrical geometries, previously demonstrated<sup>8</sup> for one emissive *exterplex*, and which we have suggested<sup>1a</sup> as being likely for the quenching interaction are easily rationalized. If  $D_Q$  is to perturb  $\chi_2$ , the site of interaction should be at D where  $\chi_2$  is predominantly located.

Failure of a single line to correlate all data is, we believe, due to the failure of  $\Delta E_{\rm O}$  as an approximation to  $\Delta E_{\rm O}'$ . We note that the exciplexes which are quenched even when  $\Delta E_{\rm O}$  is negative have large  $(\gtrsim 1.5 \text{ eV})$  HOMO<sub>D</sub>-HOMO<sub>A</sub>  $(\Delta E_{\text{HOMO}})$  energy gaps.  $\Delta E_{\text{HOMO}}$  is, however, small (<0.8 eV) for the group which requires positive values of  $\Delta E_Q$  for efficient quenching. The single "heteroexcimer" is an intermediate case ( $\Delta E_{HOMO} = 1.04 \text{ eV}$ ). When  $\Delta E_{HOMO}$  is large  $(\gtrsim 1.5 \text{ eV})$  exciplex binding must surely be exclusively CT with D consequently electron deficient and  $\chi_2$  located almost exclusively on it. Presumably,  $\chi_2$  is then like the HOMO of D.<sup>+</sup>. The essentially unit positive charge must lower  $\chi_2$  relative to HOMO<sub>D</sub>, leading to  $\Delta E_Q' \gg \Delta E_Q$  and the observation of quenching even for values of  $\Delta E_{\rm O}$  down to about -1.0 eV. Since  $\chi_2$  lies *below* HOMO<sub>D</sub>, we predict the excited monomer (D\*) will be quenched less efficiently than the exciplex (D- $\cdot A$ )\* by a given D<sub>Q</sub>. This appears to be the case, for example,  $k_{\rm O} \approx 5 \times 10^6 \ {\rm M}^{-1} \ {\rm s}^{-1}$  for quenching of phenanthrene fluorescence by 2,3-dimethyl-2-butene whereas  $k_Q = 1.6 \times 10^9$  $M^{-1}$  s<sup>-1</sup> for quenching<sup>1a</sup> of the P-FN exciplex by the same donor.

When  $\Delta E_{HOMO}$  is small ( $\leq 0.8 \text{ eV}$ ),  $\chi_2$  is a combination of HOMO<sub>D</sub> and HOMO<sub>A</sub> with the energy of  $\chi_2$  above that of HOMO<sub>D</sub> as predicted by the simple FMO model (Figure 1). Here  $\Delta E_Q' < \Delta E_Q$  and the quenching is less efficient than is predicted from values of  $\Delta E_Q$ . Since  $\chi_2$  lies above HOMO<sub>D</sub> we expect D\* will be quenched more efficiently than (D···A)\* by a given D<sub>Q</sub>. This also seems to be the case, for example,  $k_Q \approx 5.9 \times 10^7 \text{ M}^{-1} \text{ s}^{-1}$  for quenching of the pyrene excimer by diethylaniline whereas  $k_Q = 6.2 \times 10^9 \text{ M}^{-1} \text{ s}^{-1}$  for quenching of pyrene monomer fluorescence by the same donor.

The FMO rationale above should be applicable, mutatis mutandis, to acceptor quenching also. We have performed a few experiments with acceptors as quenchers. Correlation is hampered by the difficulty of obtaining electron affinities. The estimates obtained from Ip-Es (the singlet excitation energy) suggest  $\Delta E \sim 1 \rightarrow 1.5$  eV is required for acceptor quenching at  $k_Q \approx 10^9$  M<sup>-1</sup> s<sup>-1</sup>, but further data are required before more dependable predictions can be made.

Our results lead to reasonable predictions of donor quenching rates for *any* singlet exciplex. The utility of the exciplex quenching method for exploring the role of exciplexes in photochemical reactions is thus greatly enhanced.

Acknowledgments. We thank the Robert A. Welch Foundation (Grant No. AT-532), the U.T. Dallas Organized Research Fund, and the Clark Foundation of Dallas for financial support.

## **References and Notes**

- (1) (a) R. A. Caldwell, D. Creed, and H. Ohta, *J. Am. Chem. Soc.* **97**, 3246 (1975);
  (b) H. Ohta, D. Creed, P. H. Wine, R. A. Caldwell, and L. A. Melton, *ibid.*, **98**, 2002 (1976).
- (2) (a) R. A. Caldwell and L. Smith, J. Am. Chem. Soc., 96, 2994 (1974); (b) D. Creed and R. A. Caldwell, *ibid.*, 96, 7369 (1974); (c) F. D. Lewis, private communication; (d) C. Pac, private communication.
- (3) See for example (a) K. N. Houk, Acc. Chem. Res., 8, 361 (1975); (b) M. J. S. Dewar and R. C. Dougherty, "The PMO Theory of Organic Chemistry", Plenum Press, New York, N.Y., 1975.
- (4) We have equated HOMO energies with vertical ionization potentials (lps) obtained from a variety<sup>2a,5,6</sup> of sources.
- (a) J. L. Franklin, J. G. Dillard, H. M. Rosenstock, J. T. Herron, K. Fraxl, and F. H. Field, *Natl. Stand. Ref. Data Ser.*, *Natl. Bur. Stand.*, No. 26 (1969); (b) R. Boschi, E. Clar, and W. Schmidt, *J. Chem. Phys.*, 69, 4406 (1974); (c) J. P. Maier and D. W. Turner, *J. Chem. Soc.*, *Faraday Trans. 2*, 69, 196 (1973); (d) R. Sustmann and H. Trill, *Tetrahedron Lett.*, 4271 (1972); (e) H. Bock and H. Stafast, *Chem. Ber.*, 105, 1158 (1972); (f) Y. Nakato, M. Ozaki, A. Egawa, and H. Tsubomura, *Chem. Phys. Lett.*, 9, 615 (1971).
- (6) Vertical lps of 3,6-dimethoxyphenanthrene (7.52 eV) and 9-cyanophenanthrene (8.44 eV) were obtained by Professors K. N. Houk and E. J. McAlduff of Louisiana State University using photoelectron spectroscopy.
- (7) T. R. Evans, J. Am. Chem. Soc., 93, 2081 (1971), and references therein.
- (8) H. Beens and A. Weller, Chem. Phys. Lett., 2, 140 (1968).
- (9) Robert A. Weich Foundation Fellow.

David Creed,\*9 Richard A. Caldwell Hiroyuki Ohta, D. C. DeMarco

Department of Chemistry, The University of Texas at Dallas Richardson, Texas 75080 Received July 12, 1976

# The Utilization of a Polymeric Phenylthiomethyllithium Reagent for the Homologation of Alkyl Iodides and Its Application for the Study of Intraresin Reactions of Polymer-Bound Functional Groups

Sir:

The concept that lightly cross-linked polymer matrices are perfectly rigid and inflexible is no longer acceptable. In recent years it has been demonstrated that polystyrene chains cross-linked with several percent divinylbenzene have the capability for very significant internal mobility<sup>1</sup> thus permitting polymer-bound functional groups to undergo intraresin reactions.<sup>2</sup> Nevertheless, there are a number of intriguing reports that suggest restricted interaction of polymer-bound functional groups can be achieved under certain conditions.<sup>3</sup> Such conditions include (1) higher levels of cross-linking,<sup>3b,d,f</sup> (2) very low degrees of polymer substitution,<sup>3a,e</sup> (3) lower reaction temperatures<sup>3a</sup> and, possibly, (4) the clustering of charges located near the polymer backbone.<sup>3c</sup> Evidence in support of the latter two factors is very limited.

We became interested in the possible role of charge clustering and temperature in controlling the interaction of polymer chains after observing the selective monooxidation of 1,7-heptanediol with a polymeric thioanisole reagent.<sup>3e</sup> Although the results clearly demonstrated that selective formation of the monohydroxyaldehyde increased with lower concentrations of polymer-bound functional groups, it was not possible to assess the influence of the relatively low reaction temperature or the clustering of ionic groups on the observed selectivity. Thus, temperatures approaching the glass transition temperature might be expected to result in relatively rigid polymer chains as observed in the dry state,<sup>4</sup> while the devel-